# **Technicial Specification**



Diesel Generator Set KD 350 B&M

Baudouin



### **Description**

This Katana® Power Generation commercial generator set is a fully integrated power generation system, providing optimum performance, reliability, and versatility for stationary standby, prime power and continuous duty applications.

### **Features**

**Katana® heavy-duty engine** - Rugged 4-cycle industrial diesel delivers reliable power, low emissions and fast response to load changes.

**Alternator** - Low reactance 2/3 pitch windings; low waveform distortion with non- linear loads, fault clearing short-circuits capability, and class H insulation.

**Cooling system -** The standart integrated kit model radiator system designed and tested for nominal ambient temparatures, simplifres facility design requirements for heat rejected.

**Control system** – Datakom electronic control is standard equipment and provides total genset system integration, including auto remote start/stop, alarm and status message display.

**Canopy Types** - Optionally it is possible to make it protective and soundproof against adverse climatic conditions

**Warranty and service** - Backed by a comprehensive warranty and worldwide aftersales support, 10 years of spare parts supplying.

**Stand by Rating (ESP):** It is the way that generators operate under variable load at certaintime intervals. It can work as a backup power. It is not suitable to work under extreme load.

Prime Rating (PRP): Applicable for supplying power to varying electrical load for unlimited hours. PRP is in accordance with ISO 8528. 10 % overload capability is available for a period of 1 hour within 12-hour perod of operation, in accordance with ISO 3046.

| Genset Model | Engine Model | Prime rating | Stand by rating |
|--------------|--------------|--------------|-----------------|
| KD 350 B&M   | 6M16G350/5   | 318 kVA      | 350 kVA         |

# **Generator Set Specifications**

| Governor regulation class                | ISO 8528 G3                                      |  |  |
|--|--|--|--|
| Voltage regulation, no load to full load | ± 1%   |  |  |
| Random voltage variation                 | ± 1%   |  |  |
| Frequency regulation                     | Isochronous                                      |  |  |
| Random frequency variation               | ± 0.25%  |  |  |
| EMS compatibility                        | In compliance with BS 800 and VDE levels G and N |  |  |

# **Engine Specifications**

| Engine brand  | Baudouin Engine   |  |  |  |
|---|---|--|--|--|
| Aspiration Type   | Turbocharged  |  |  |  |
| Engine Rated Speed  | 1500 rpm  |  |  |  |
| Bore  | 126 mm  |  |  |  |
| Stroke  | 130 mm  |  |  |  |
| Displacement  | 9.726 L   |  |  |  |
| Cylinder block  | 6 cylinder,vertical   |  |  |  |
| Oil capacity Low / High   | 22 / 26 L   |  |  |  |
| Coolant Capacity for Engine   | 22 L  |  |  |  |
| Starting voltage  | 24 V  |  |  |  |
| Fuel system   | Direct injection  |  |  |  |
| Fuel filter   | Strata pore fuel filter                                       |  |  |  |
| Air cleaner type  | Heavy duty air cleaner  |  |  |  |
| Compression ratio   | 17:1  |  |  |  |
| Cycle   | 4 stroke  |  |  |  |
| Cooling system  | Liquid (water + 50% antifreeze)                               |  |  |  |
| Governor Type   | Electronic  |  |  |  |
| Fuel Consumption at 25% of generator set prime output<br>Fuel Consumption at 50% of generator set prime output<br>Fuel Consumption at 75% of generator set prime output<br>Fuel Consumption at 100% of generator set prime output<br>Fuel Consumption at 110% of generator set prime output | 18,1 L/hr<br>35,0 L/hr<br>52,7 L/hr<br>64,1 L/hr<br>80,1 L/hr |  |  |  |

# **Alternator Specifications**

| Alternator brand                             | Megatron   |  |  |  |
|--|--|--|--|--|
| Туре   | Brushless, revolving field                             |  |  |  |
| Frequency                                    | 50 Hz  |  |  |  |
| Winding pitch                                | 2/3 pitch  |  |  |  |
| Number of bearing                            | Single bearing   |  |  |  |
| Protection                                   | IP23   |  |  |  |
| Insulation system                            | Class H  |  |  |  |
| Standard temperature rise                    | Standart 125°C ,Stand by 163°C                         |  |  |  |
| Exciter type                                 | Self - excitation or other excitation by PMG           |  |  |  |
| Phase rotation                               | A (U), B (V), C (W)                                    |  |  |  |
| Alternator cooling                           | Direct drive centrifugal blower fan                    |  |  |  |
| AC waveform total harmonic distortion (THDV) | No load <1.5%. Non distorting balanced linear load <5% |  |  |  |
| Telephone influence factor (TIF)             | <50% per NEMA MG1-22.43                                |  |  |  |
| Telephone harmonic factor (THF)              | <2%  |  |  |  |

### **Generator Set Options**

 Engine
 Alternator
 Canopy Types

 □ Water jacket
 □ H class insulation
 □ Optional super silent

 heater
 □ Exciter voltage regulator

CoolingControl panel□ Antifreeze -25°□ Datakom

Control panelWarranty□ Datakom□ Global warranty□ 3 pole main circuit

breaker

☐ Motorised 4 pole circuit
breaker

#### **CONTROL SYSTEM**

The D-500LITE MK2 is a cost effective modular genset controller ready for internet monitoring through plug-in modules.

### **FEATURES**

- · Diesel and gas genset support
- 400Hz operation support
- 400 event logs, full snapshot
- · All parameters front panel editable
- · 3 level configuration password
- · 128x64 graphical LCD display
- Downloadable languages
- Waveform display of V & I
- Harmonic analysis of V & I
- 16Amp MCB & GCB outputs
- 8 configurable digital inputs
- 6 configurable digital outputs
- 3 configurable analog inputs
- Both CANBUS-J1939 & MPU
- 3 configurable service alarms
- Multiple automatic exerciser
- Weekly operation schedule
- Dual mutual standby with equal aging of gensets
- Manual "speed fine adjust" on selected ECUs
- · Automatic fuel pump control
- Disable protections feature
- Excess power protection
- Reverse power protection
- Overload IDMT protection
- · Load shedding, dummy load
- Multiple load management
- Current unbalance protection
- Voltage unbalance protection
- Fuel filling & fuel theft alarms
- · Battery back-up real time clock
- · Idle speed control
- · Battery charge run enabled
- Combat mode support
- · Multiple nominal conditions
- · Contactor & MCB drive
- 4 quadrant genset power counters
- · Mains power counters
- · Fuel filling counter
- Fuel consumption counter
- · Modem diagnostics display
- Configurable through USB, RS-232 and GPRS
- Free configuration program
- · Allows SMS controls
- · Ready for central monitoring
- Mobile genset support• Automatic GSM geo-location
- GPS connectivity (RS232)
- Easy USB firmware upgrade
- · IP65 rating with optional gasket

### **FUNCTIONALITIES**

- AMF unit
- ATS unit
- Remote Start Controller
- · Manual Start Controller
- Engine Controller

#### **TOPOLOGIES**

- •3 ph 4 w. star & delta
- •3 ph 3 w, 2 CTs
- •2 ph 3 w
- •1 phase 2 wires

### COMMUNICATION

- USB Device
- J1939-CANBUS
- · Geo-locating through GSM
- · Internet Central Monitoring
- SMS Message Sending
- · E-mail Sending
- Free Pc Software: RainbowPlus
- Modbus RTU (2400-57600baud)
- Modbus TCP/IP

## **REMOTE MONITORING (OPTIONAL)**

- Single server supports up to 60'000 devices
- · Provides data security, data is sent to only server
- Uses internet-based interactive World map
- Real time display of status of devices are shown on the map, and on side panel
- · Hierarchical configuration and clustering
- · Remote control of devices
- Supports all Datakom products, which are integrated with DKG 210 gateway
- Supports all devices, which supports Modbus protocol, by integrating DKG 210 gateway
- · Data recording, analysis and reporting
- Tablet and smartphone interfaces

## **PLUG-IN MODULES (OPTIONAL)**

- GSM Modem (2G-3G-4G)
- Ethernet 100Mbps
- Wi-Fi (802.11 b/g/n)
- RS-485 (2400-57600baud)
- RS-232 (2400-57600baud)

### **MEASUREMENTS**

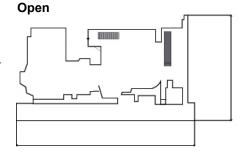
- · Mains & genset PN/PP voltages
- Mains & genset frequency
- · Mains & genset phase currents
- · Mains & genset neutral currents
- Mains & genset, phase & total, kW, kVA, kVAr, pf
- Engine speed
- · Battery voltage

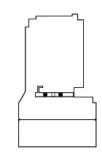


D-500LITE MK2 control operator / display panel

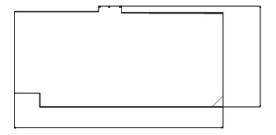
## **Canopy Standart Specifications**

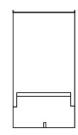
- · Compact design connection with non-welded nuts and
- · Integrated canopy,generator set,exhaust system fuel
- Body made from steel components treated with polyester powder coating
- · Easy access to all service points
- Exhaust system inside canopy
- · Large doors on each side
- · Control panel viewing window in a lockable access door
- Emergency stop push button mounted on cabin exterior
- Fuel fill and battery can only be reached via lockable access doors.
- Customer options available to meet your applications
- · Katana makes its generating sets noise level tests in accordance with directive 2000/14/EC validation of the noise level test has been aproved by the notified body Szutest (CE conformity assessment body).





#### **Enclosed**





|           | Dry Weight (kg) | Lenght (mm) | Width (mm) | Height (mm) | Tank Capacity (L) |
|-----------|-----------------|-------------|------------|-------------|-------------------|
| Open type | 2570            | 3000        | 1200       | 1900        | 385               |
| Canopy    | 2900            | 3500        | 1200       | 2500        | 385               |

#### **Certificates**



Katana Generator has Quality Management Systems certificate. ISO 9001:2015



Katana Generator has Occupational Health and Safety Management Systems certificate.

ISO 45001: 2018



Faks

Katana Generator has Environmental Management System certification. ISO 14001:2015



This generator set is available with CE certification.

**Katana Power Products** Katana Güç Ürünleri San. Tic. Ltd. Şti.

Adress: Gebze Güzeller Organize Sanayi Bölgesi

Yunus Emre Sok. No:3 Gebze / KOCAELI / TURKEY Telephone: 444 5 978

+90 262 502 10 90 : +90 262 502 10 77 E Mail : katana@katana.com.tr



www.katana.com.tr